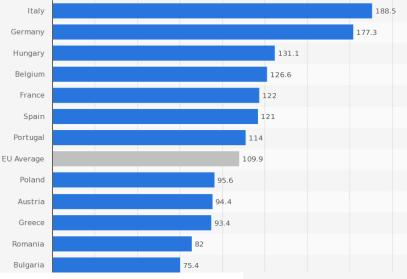
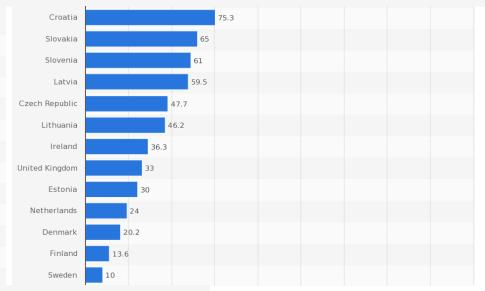


# Per capita consumption of bottled water in Europe in 2016, by country (in liters per capita)





#### Sources Canadean; European Federation of Bottled Water © Statista 2018

Additional Information:

Europe; Canadean; 2016



#### **2.5 BILLION LITERS**

#### **3 BILLION BOTTLES**

#### **10 MILLION KM's**















# **R**<sup>8</sup>BINETTO

Jeroen Vereecke Ex-Boomtown festival Ex-Café Video



Wart Thys EVR-Architecten Patrick Doyen Ex-Spadel Ex-Coca Cola SARU



Fried Roggen Ex-I-propeller Ex-SI<sup>2</sup> Fund

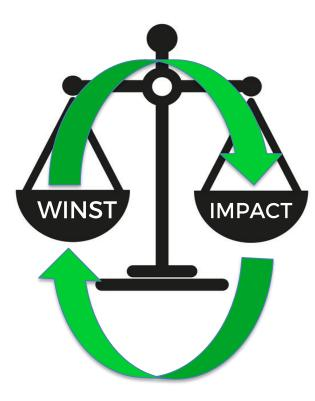














#### FINANCIERING

SALES-STRATEGIE

BEDRIJFSVOERING

INTERNATIONALISERING



#### **PILOT PROJECT EVENTS**

SUMMER 2018 10 festivals co-investment 35 water dispensers





More than 120.000 plastic bottles not used

30.000 liter water not transported



Sfinks

mixed



#### **EVENTS & FESTIVALS**

#### RENTAL

REBINETTO



#### **EVENTS & FESTIVALS**

#### RENTAL





#### BARS & RESTAURANTS

#### Standalone





#### **BARS & RESTAURANTS**

#### **Built-in**



#### Offices







#### Schools & Sportclubs

#### **Built-in**





#### Companies





### **Impact Measurement**

Ultrasonic



#### Online en offline (local screens) reporting possibilities

Custom made communication possibilities



### Internationalisering






### Internationalisering

#### KRNWTR (NL)

### We Love Green (FR)





#### Kleinere evenementen & horeca-klanten





### DOPPER (NL/ EU)



#### Kleinere evenementen & horeca-klanten





## Internationalisering

### Duurzame bedrijfsvoering

- > Decentraal
- > Netwerkstructuur
- > Lokale (drank)producenten
- > Export van model /
- > Export van impact





### WWW.ROBINETTO.BE